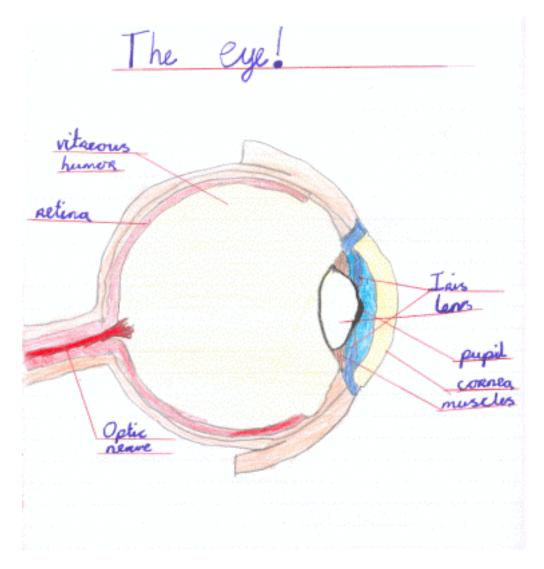
## **Optical Illusions**




The eye is made up of a cornea, an iris, a lens, vitreous humor and a retina. There's also an optic nerve which sends messages to your brain. In the retina, there are rods and cones. The rods see black and white and the cones see colour. Whenever you look at something, your eye actually takes it in upside down, but in milliseconds, the message has been taken up to your brain, which makes sense of it.

The thin sheet of tissue like a clear film at the front of your eye is called the cornea. The cornea is a protective coating that protects your eye. The iris is the coloured part near the front of your eye. Whenever light shines in your eye, the iris closes over the hole which is called the pupil, so that not too much light can enter. Then, whenever it is dark, the iris pulls itself back to let the pupil take over. The lens is the bit behind the iris. It lets you focus on objects. Tiny muscles hold the lens in place.


Vitreous humor is the soft squidgy round ball of jelly that takes up most of your eye.

Amazing though the eye is, it is surprisingly easy to fool! Fifth Class have looked at loads of optical illusions. The following are a selection of their favourites.




Stare at the dot in the centre of these circles. Move your head backwards and forwards.


What do you notice? The circles should appear to rotate.



Stare intently at the dot in the centre. Do you notice that the outer grey circles start to disappear?



Which way are the contours in this drawing going?



Count the black dots...